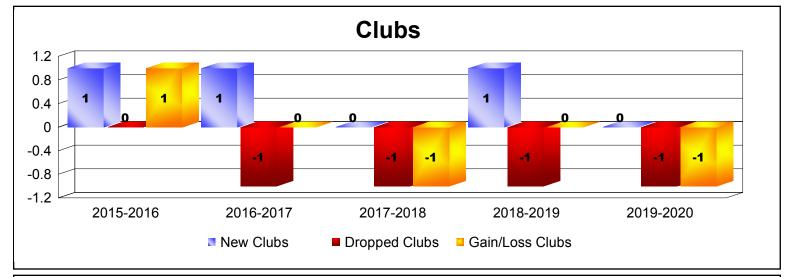
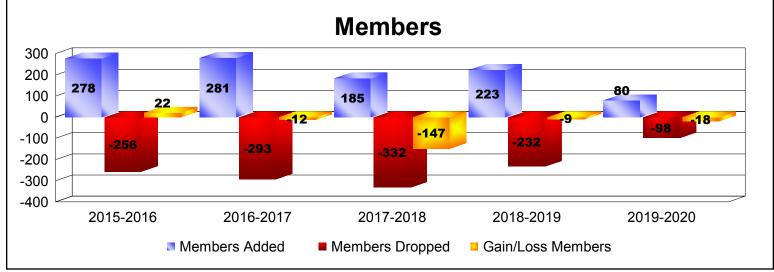
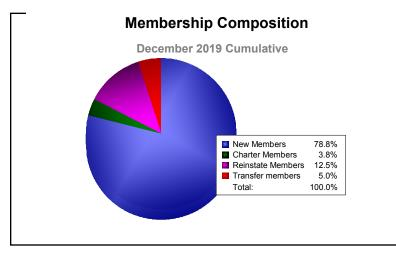
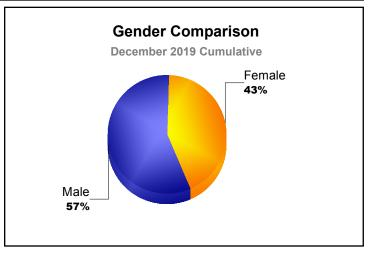
District 50 As of December 2019 Cumulative

Year	New Clubs	Dropped Clubs	Gain/ Loss Clubs	New Members	Charter Members	Reinstate Members	Transfer Members	Total Member Added	Total Members Dropped	Gain/ Loss Members
2015-2016	1	0	1	212	47	11	8	278	-256	22
2016-2017	1	-1	0	214	35	27	5	281	-293	-12
2017-2018	0	-1	-1	150	2	17	16	185	-332	-147
2018-2019	1	-1	0	173	34	7	9	223	-232	-9
2019-2020	0	-1	-1	63	3	10	4	80	-98	-18
Average	1	-1	0	162	24	14	8	209	-242	-33









MBR0065 Page 1 of 1 1/6/2020 4:31:55AM